

PART NUMBER

COMPONENT SPECIFICATION



ISSUE 4

Component Specification For Hermetically Sealed, Radiation-Hard Dual Power MOSFET **Optocoupler**

Features	Applications
 Compact Isolation Solid State Switches Continuous Output Current: 0.8A① 3A Output Surge High Level of Transient Immunity Optically Coupled between Input and Output Military Screening available Full Military temperature range -55°C to +125°C 	 Standard 28 V_{DC} and 48 V_{DC} Load Driver Military/High Reliability Systems Aircraft Controls Electromechanical and Solid State Relay Replacement

DESCRIPTION

- The CDMR310x is two power MOSFET optocouplers in a single 8 pin dual-in-line package, suitable for applications where two independent switches are required. This popular hermetic ceramic package combined with 1500Vpc isolation between input and output and between two isolated relays, makes this device ideal for solid state relay applications. The CDMR310x is available over the full military temperature range and with quality levels ranging from Commercial & Industrial to Defence and Space including any custom screening requirements. Gold plated leads are standard, but the other lead finishes per Mil-PRF-38534 are also available.

Functionally, the CDMR310x operates as two SPST, normally open (2 Form "A") solid state relays. Each relay is actuated by an input current, and this can be driven from standard TTL device. The input current bodes a light emitting diode that is optically coupled to an integrated photovoltaic diode array. The photovoltaic diode array energises control circuitry that operates the output MOSFET.



ISOCOM Limited is AS9100 certified for the design and manufacture of electronic and optoelectronic components.

For sales enquiries, or further information, please contact our sales office at -

ISOCOM Limited • 2 Fern Court • Bracken Hill Business Park • Peterlee • County Durham • SR8 2RR• United Kingdom



STANDARDS

The following specifications have been complied with in the manufacturing of this product -

Aerospace Compliance Standards

AS9100D & ISO 9001:2015 – Design & Manufacture of Electronic and Optoelectronic Components (Ref GB15/92780)

Military Compliance Specifications

MIL-PRF-38534 – General Specification for Hybrid Microcircuits MIL-PRF-19500 – General Specification for Discrete Semiconductor Devices

Military Compliance Standards

MIL-STD-202 – Test Method Standard Electronic and Electrical Component Parts MIL-STD-883 – Test Method Standard Microcircuits MIL-STD-750 – Test Method Standard for Semiconductor Devices

SCREENING INFORMATION

Our products can be screened to MIL-PRF-38534, applying test methods from MIL-STD-883; MIL-PRF-19500, applying test methods of MIL-STD-750; or a combination thereof. Please contact us for more information relating to the applicable screening processes.

AMENDMENT RECORD

Issue No.	Date	Description
1	February 2016	First issue
2	January 2021	Updated Quality Management Logos and Standards Section. Removed IECQ Logos, Screening Information and Group Testing Information.
3	June 2022	Updated Format
4	April 2024	Updated Format and Updated Functional Diagrams

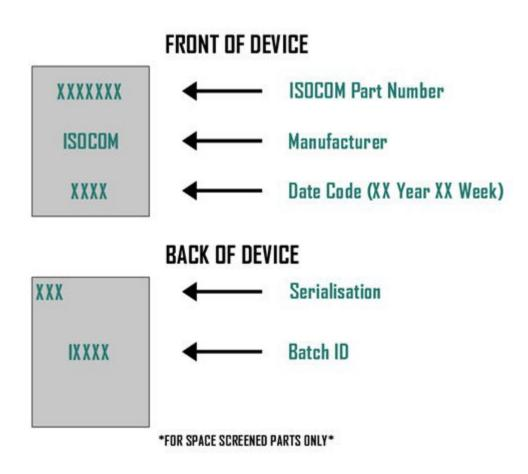
For sales enquiries, or further information, please contact our sales office at -



PACKAGE STYLES AND CONFIGURATION OPTIONS

Package	8-Pin DIP			
Lead Style	-			
Channels	1			
Common Channel Wiring	-			
Isocom Part Number and Options				
Commercial	CDMR310(A/B)			
Defense Screen Level	CDMR310(A/B)/L2			
Space Screen Level	CDMR310(A/B)/L2S			
Standard Gold Plate Finish	Gold Plate			
Butt Joint	Option 10			
Solder Dipped	Option 20			
Gull Wing	Option 30			
Butt Joint Option 60				

DEVICE MARKING

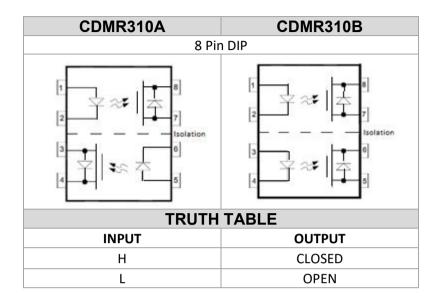


For sales enquiries, or further information, please contact our sales office at -

ISOCOM Limited • 2 Fern Court • Bracken Hill Business Park • Peterlee • County Durham • SR8 2RR• United Kingdom



FUNCTIONAL DIAGRAMS



PIN CONFIGURATION

CDMR310A		CDMR310B		
Pin Number	Symbol	Pin Number	Symbol	
1	+ IN 1	1	+ IN 1	
2	- IN 1	2	- IN 1	
3	- OUT 2	3	+ IN 2	
4	+ OUT 2	4	- IN 2	
5	+ IN 2	5	- OUT 2	
6	- IN 2	6	+ OUT 2	
7	- OUT 1	7	- OUT 1	
8	+ OUT 1	8	+ OUT 1	

For sales enquiries, or further information, please contact our sales office at -

ISOCOM Limited • 2 Fern Court • Bracken Hill Business Park • Peterlee • County Durham • SR8 2RR• United Kingdom



ABSOLUTE MAXIMUM RATINGS

$T_A = 25^{\circ}C U.O.S$		
Storage Temperature	-65°C to +150°C	
Operating Ambient Temperature	-55°C to +125°C	
Lead Soldering Temperature	260°C	1.6mm below seating plane for 10 seconds
Junction Temperature	+150°C	
Average Input Current	20mA	
Peak Repetitive Input Current	40mA	Pulse Width <100mS; duty cycle<50%
Peak Surge Input Current	100mA	Pulse Width <0.2mS; duty cycle<0.1%
Continuous Output Current per relay	0.8A	
Single Shot Output Current per relay	3.0A	Pulse Width <10mS
Output Voltage	100V _{DC}	

RECOMMENDED OPERATING CONDITIONS:

Parameter	Symbol	Min	Max	Units
Input Current (ON)	lf(on)	10	20	mA
Input Voltage (OFF)	VF(OFF)	0	0.6	V _{DC}
Operating Temperature	Та	-55	+125	°C

ELECTRICAL CHARACTERISTICS

 $T_A = 25^{\circ}C U.O.S$

Deverenter	Sumbol	Conditions	Limits		11	
Parameter	Symbol	Conditions	Min	Max	Unit	
Output Withstand Voltage	Vo(off)	$V_{O(OFF)}$ = 0.6V, Io = 10µA	90	-	V	
Output On-Resistance ②	R _(ON)	I _{FON} = 10mA, I _O = 800mA, pulse duration ≤30mS, duty cycles < 10%	-	1.2	Ω	
Output Leakage Current	lo(off)	$V_{F(OFF)} = 0.6V, V_O = 90V$	-	10	μA	
Input Forward Voltage	VF(OFF)	I _{FON} = 10mA	1.0	1.7	V	
Input Reverse Breakdown Voltage	VR	I _R = 10μΑ	5.0	-	V	
Input-Output Isolation Current ③	II-0	V _{I-O} = 1000V _{DC} , t = 5s, RH ≤ 45%. T _A = 25°C	-	1.0	μΑ	
Channel-Channel Isolation Current ③	liso	V _{ISO} = 1000V _{DC} , t = 5s, RH ≤ 45%. T _A = 25°C	-	1.0	μA	
Turn-On Time ②	t _{on}	I _{FON} = 10mA, I _O = 800mA, pulse duration ≤ 30 mS, duty cycles < 10%	-	6.0	ms	
Turn-Off Time ②	toff	I _{FON} = 10mA, I _O = 800mA, pulse duration ≤ 30 mS, duty cycles < 10%	-	2.0	ms	

Application Notes:

- ① Maximum average current rating where the case temperature (Tc) is maintained below 120°C.
- ② During the pulsed Ron measurement (Io duration < 30ms), ambient (T_A) and case temperature (T_c) are equal.
- $\ensuremath{\textcircled{3}}$ This is a momentary withstand test, not a continuous operating condition.
- ④ Typical junction to case thermal resistance (ΘJC) for the device is 15°C/W, where the case temperature (TC) is measured at the centre of the package bottom.

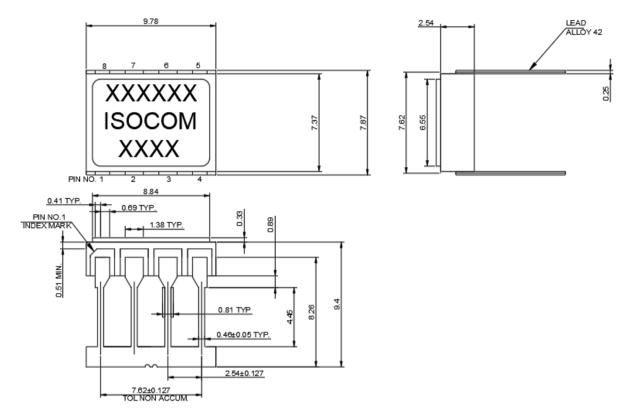
For sales enquiries, or further information, please contact our sales office at -

ISOCOM Limited • 2 Fern Court • Bracken Hill Business Park • Peterlee • County Durham • SR8 2RR• United Kingdom



OUTLINE DRAWINGS

8-Pin DIP



For sales enquiries, or further information, please contact our sales office at -

ISOCOM Limited • 2 Fern Court • Bracken Hill Business Park • Peterlee • County Durham • SR8 2RR• United Kingdom



DISCLAIMER

The information provided on the datasheet is for preliminary and general information only. We do not warrant that the information contained on the datasheet is suitable for your intended use, nor do we accept responsibility for loss suffered as a result of reliance by you upon the accuracy or currency of information contained on the datasheet. In particular, you should not make any investment or commercial decision on the basis of the information contained on the datasheet. You should obtain independent professional advice and make your own further enquiries before making any investment or commercial decision or taking any further action in any way related to the information contained on the datasheet.

We are not aware of any inaccuracy in the information contained on the datasheet. However, we do not warrant the accuracy, adequacy or completeness of such information.

We reserve the right to remove or alter any of the information contained on the datasheet at any time. However, we do not guarantee the currency of the information contained on the datasheet, nor do we undertake to keep the datasheet updated.

ISOCOM Limited 2 Fern Court Bracken Hill Business Park Peterlee County Durham SR8 2RR United Kingdom

W – www.isocom.uk.com E – sales@isocom.uk.com T - +44 (0) 191 416 6546



For sales enquiries, ISOCOM Limited is AS9100 certified for the design and manufacture of electronic and optoelectronic components.

ISOCOM Limited • 2 Fern Court • Bracken Hill Business Park • Peterlee • County Durham • SR8 2RR• United Kingdom



For sales enquiries, or further information, please contact our sales office at -

ISOCOM Limited • 2 Fern Court • Bracken Hill Business Park • Peterlee • County Durham • SR8 2RR• United Kingdom